



TE Connectivity Wire & cable solutions

100E Wire & Cable





Launch of 100E Signal Wire Family

TE Connectivity is pleased to announce the launch of 100E 300v signal wire and cable.

Released in accordance to EN50306

EN50306-2

Thin Wall single core Wires 300 volts

EN50306-3

Single Core and Multi-Core Cables (pairs, triples and quads) screened and thin wall sheathed

EN50306-4

Multi-Core and Multi-Pair Cables standard wall sheathed, screened or unscreened (thicker outer jacket)





100E Signal Wire Family

100E Single primary wire

- Dual wall Zero Halogen primary wire.
- Thin wall light weight cross linked jacket
- Meets key rail Spec EN50306-2,



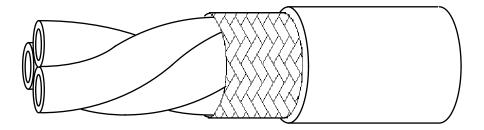
Description	Tyco Electronics Corporate Part Number
100E0111-0.50-9	C684793001
100E0111-0.50-9CK0001	CQ50933001
100E0111-0.75-9	CD45243001
100E0111-0.75-9CK0001	CQ50953001
100E0111-1.00-9	CD47583001
100E0111-1.00-9CK0001	CQ50963001
100E0111-1.50-9	CD47573001
100E0111-1.50-9CK0001	CQ50973001
100E0111-2.50-9	CT37013001
100E0111-2.50-9CK0001	CQ50983001



100E Signal Wire Family

100E Single & multi core cable with shield

- Dual wall Zero Halogen primary wire.
- One, two, three or four cores
- With cross linked outer jacket
- Meets key rail Spec EN50306-3,



Description	Tyco Electronics Corporate Part Number
100E1111-0.50-9-0	CQ36753001
100E1111-0.75-9-0	CD42923001
100E1111-1.00-9-0	set-up
100E1111-1.50-9-0	set-up
100E1111-2.50-9-0	set-up
100E1121-0.50-9/9-0	set-up
100E1121-0.75-9/9-0	set-up
100E1121-1.00-9/9-0	set-up
100E1121-1.50-9/9-0	cq36763001
100E1121-2.50-9/9-0	set-up
100E1131-0.50-9/9/9-0	set-up
100E1131-0.75-9/9/9-0	set-up
100E1131-1.00-9/9/9-0	set-up
100E1131-1.50-9/9/9-0	set-up
100E1131-2.50-9/9/9-0	set-up
100E1141-0.50-9/9/9/9-0	set-up
100E1141-0.75-9/9/9/9-0	set-up
100E1141-1.00-9/9/9/9-0	set-up
100E1141-1.50-9/9/9/9-0	set-up
100E1141-2.50-9/9/9/9-0	cq36773001



100E Signal Wire Family

100E Large core cables (specials)

- Custom designed Multi core cables.
- Due to potential number of parts will create as EPD cables
- Rail Zero Halogen outer jacket, can be braded or screened
- Rail specifications EN50306-4, Multi-Core and Multi-Pair Cables standard wall sheathed
 - Unscreened, Sheathed for either exposed or protected wiring, (0.50 mm² to 2.50 mm², number of cores from 2 to 48)
 - Conform with table 1 of EN 50306-4 (Class 1P or 1E)
 - Screened, Sheathed for either exposed or protected wiring (0.50 mm² to 2.50 mm², number of cores from 2 to 8)
 - Conform with table 3 of EN 50306-4 (Class 3P or 3E)
 - Screened, Sheathed for either exposed or protected wiring (0.50 mm² to 1.50 mm², number of pairs of cores from 2 to 7)
 - Conform with table 3 of EN 50306-4 (Class 5P or 5E)





100E vs 100G Signal Wire Family

100E & 100G are made from same jacket and conductor.

This means both types have exactly the same material, electrical and low hazard properties.

In the past TE has always claimed 100G meets all of the rail requirements in EMEA, with EN50306

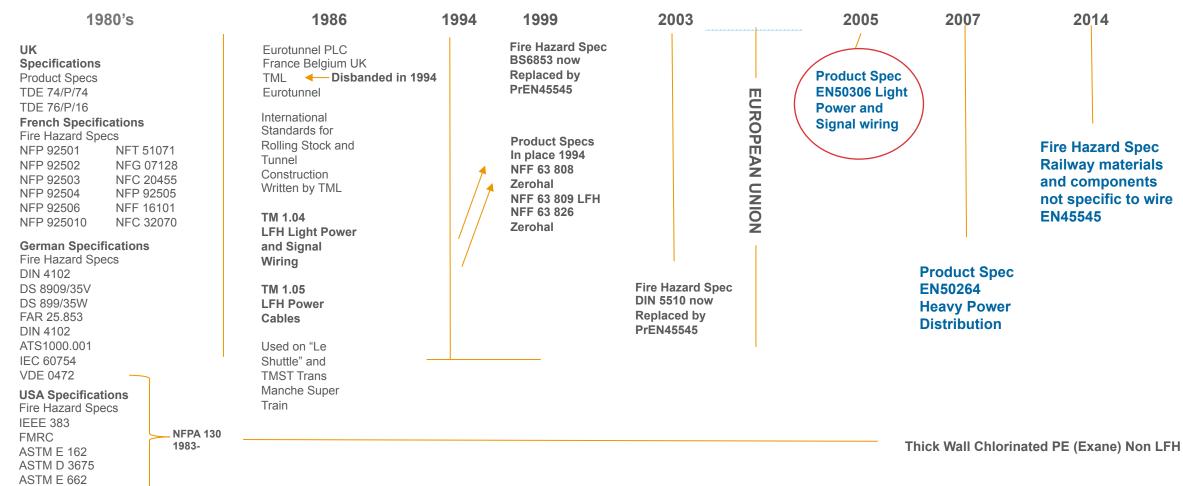
However this is not strictly true, it does not follow the marking on the jacket and colour of the cores clauses

- 100G meets all of the property & dimensional requirements of the EN spec,
- 100E adheres to all of the EN50306 requirements including colour of jacket & markings



Global W&C Specifications Development

Channel Tunnel



Union of International Railways

199 members 5 continents including UK Korea Japan

China

Product Spec

ASTM E 119

UIC 895

Global W&C Specifications Development

EN 50306-2

- Single Core Cables
- Cores White
- 0.50mm², 0.75mm², 1.00mm², 1.50mm², 2.50mm²
- Marking of Cable;

Manufacturer's Name, EN Reference, Voltage Rating, Number of Cores and Conductor Size, Hazard Level E.G TE Connectivity EN 50306-2 300V 1x1.50 M

EN 50306-3

- Single Core and Multi-Core Cables (pairs, triples and quads) screened and thin wall sheathed
- Cores Individually Numbered
- Cores White, Outer Jacket Black
- 0.50mm², 0.75mm², 1.00mm², 1.50mm², 2.50mm²
- Single Core, Pairs, Triples, Quads
- Marking of Cable;

Manufacturer's Name, EN Reference, Voltage Rating, Number of Cores and Conductor Size, Hazard Level, Screening, Temperature Rating -

E.G TE Connectivity EN 50306-3 300V 1x1.50 MF S 105



Global W&C Specifications Development

EN 50306-4

- Multi-Core and Multi-Pair Cables standard wall sheathed
 - Unscreened, Sheathed for either exposed or protected wiring, (0.50 mm² to 2.50 mm², number of cores from 2 to 48)
 - Conform with table 1 of EN 50306-4 (Class 1P or 1E)
 - Screened, Sheathed for either exposed or protected wiring (0.50 mm² to 2.50 mm², number of cores from 2 to 8)
 - Conform with table 3 of EN 50306-4 (Class 3P or 3E)
 - Screened, Sheathed for either exposed or protected wiring (0.50 mm² to 1.50 mm², number of pairs of cores from 2 to 7)
 - Conform with table 3 of EN 50306-4 (Class 5P or 5E)
- Cores White, Outer Jacket Black



TE 100E Low Power / Sensor Cable

Dual wall Zero Halogen primary wire, supplied as both single core signal wire, and Multi core cable, can be braided or screened

- Small size, lightweight.
- Excellent handling and flexibility.
- Outstanding resistance to oils.
- Excellent scrape abrasion & cut through.
- Voltage rating: 300 V.
- Conductor cores 0.5mm² to 2.5mm²
- Temperature rating: -40°C up to +125°C.
- Flexible, (does not wrinkle on bending).
- Dual wall construction (notch and abrasion resistant).
- Compliant with EN50306





Drivers For Change In The Rail Industry

Key Issues

Hazards associated with fires, flame propagation and by-products of combustion (smoke and noxious gases)

Increased awareness of the need for limited fire hazard products








Drivers For Change In The Rail Industry

Benefits of EN50306 WIRE & CABLE

- Conventional cables use filled soft polymer insulations which by the nature of the insulation have to be thick wall
- TE uses tough engineering polymers which allows the insulation wall thickness to be greatly reduced
- Reduction in wall thickness offers significant savings in the bulk of the wiring looms
- Reduction in insulation wall thickness provides huge savings in weight of the wiring looms



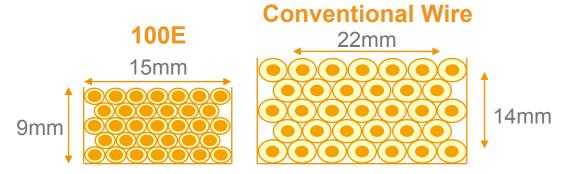


Benefits of TE Small Light Wires & Cables 100E

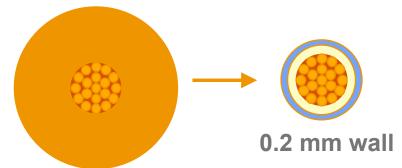
The Balance of properties TE offers the Rail market

- Reduction in size Improved passenger experience, easier to design and install
- Greater options for cable routing Less wire required Improved vehicle layout
- Ease of installation Reduction in installation costs





35x1mm² wires > 50% reduction bulk of wiring





Benefits of Te Small Light Wires & Cables 100E

The Balance of properties TE offers the Rail market

- Reduction in weight Improved vehicle performance
- Reduction in energy consumption Lower cost
- Reduced emissions compliance with the drive towards more efficient systems



9mm Conventional Wire 100E 22mm 15mm 14mm

35x1mm² wires > 30% reduction in weight of wiring



Benefits of Te Small Light Wires & Cables 100E

The Balance of properties TE offers the Rail market

- Ease of installation Reduction in installation costs
- Better physical properties Reduction in wire damage during installation / maintenance



- Durable 100E insulation resists damage from sharp edges
- Drastically reduced wire bulk makes wire installation and maintenance far easier and cheaper

100G wire occupies less than half of the volume of the wire used in this installation w.is-rayfast.com | uksales@is-rayfast.com | +44(0)1793 616700

